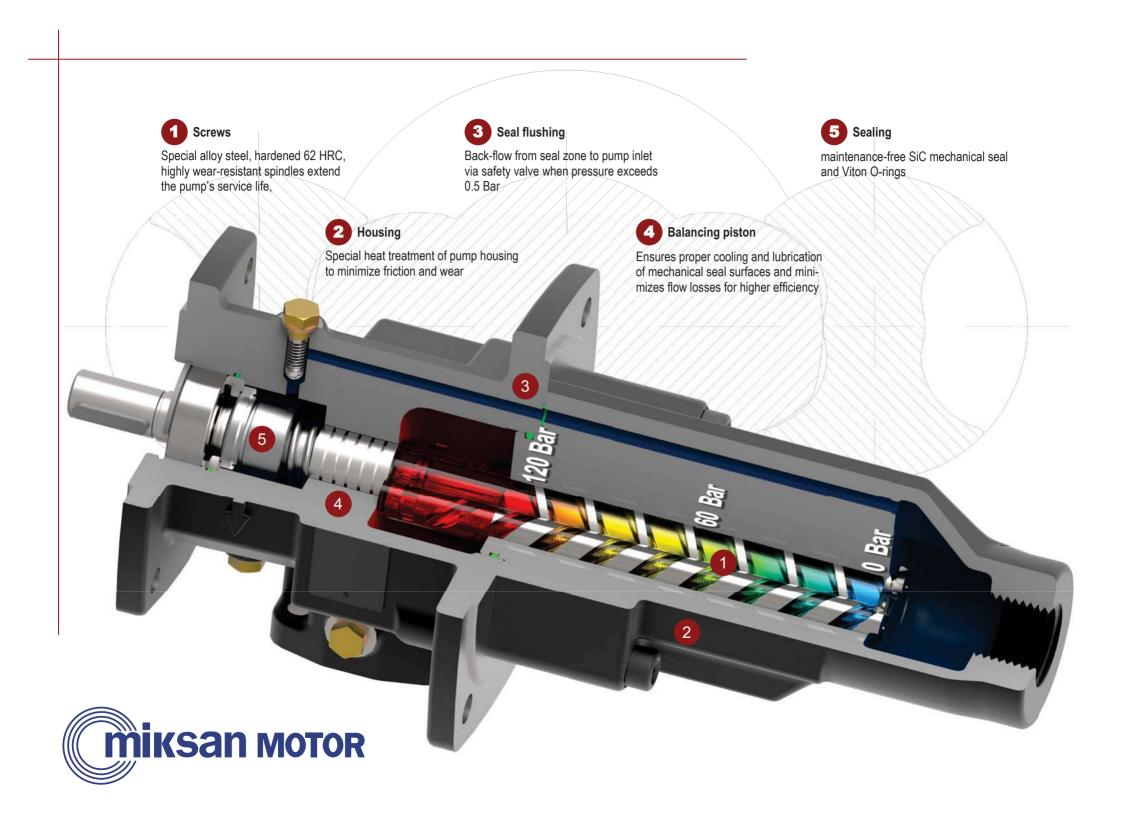


# HIGH PRESSURE THREE SCREW PUMP





- Flow rate up to 50 l/min
- Pressure up to 120 bar
- Viscosity up to 600 cSt
- Vertical or horizontal installation
- Axially balanced rotors no axial forces to bearings
- Special screw profiles offer high efficiency low operating cost
- Maintenance-free SiC mechanical seal
- Near zero pulsation minimized vibration & low noise





# **VP SERIES SCREW PUMPS**

VP series pumps provide high pressure (up to 100 bar) at low volumetric delivery (up to 50lt/min).

VP Screw pumps are mostly used on deep hole drilling applications on CNC machine tools. On deep hole drilling applications, while work-piece are drilled by cutting tool, coolant liquid are sprayed to the work-piece through the cutting tool. So work-piece and cutting tool can be cooled and metal chips can be thrown out enhancing the quality of machining. It also accelerates the process and prolongs the lifetime of cutting tool. Only high pressure pumps can overcome the high flow resistance of the system and provide required flow rate.

The medium is compressed by a set of spindles in VP series self-priming pumps. Rotation of the driving (main) screw provides the pumped medium to move continuously from suction to the discharge port. The special profile formation of the spindles leads to a minimum leakage between the spindles and provides a high level of efficiency. VP series screw pumps have a pressure control and a regulation valve that is required for the safety of the system.

VP series features:

- High efficiency,
- High reliability,
- Low noise level,
- Self-priming capacity,
- Near-zero pulsation.

Primary application areas of VP series screw pumps:

- a. Machine tools and machining centres,
  - Pumping of the coolant and lubricant fluid (minimum 5% oil)
- Deep hole drilling applications for cooling machine tool and work-piece and to remove the chips out of the hole.
- b. Hydraulic systems,
- Pumping for coolants and fluids with high viscosity (between 1-400 cSt)
- c. Central units for heat exchange and energy recover,
  - Circulation of the system fluid
- d. Due to its wear-resistant design
- Processes that difficult to mill materials such as titanium and stainless steel.
- High precision applications such as aerospace industry,
- Grinding applications.

Properties of the medium Fluids with lubricating properties such as

- Oil in water emulsions with minimum 5% oil.
- Cooling and cutting oils are suggested. Also, pumped fluid should not include abrasives or long fibre components. Installation of a strainer on the suction port of the pump has to be avoided. Usage of strainer creates additional forces on the suction port of the pump and as a result power consumption of the motor increases.

- Generally acceptable contamination:
  - Maximum solids contents: 120mg/l
  - Maximum grain size: 0.05mm (50μm) for machining (turning, milling, drilling) Special values can be applied on request. Recommended filtration quality and max. solid content of pumped fluid is shown in Figure 39.
- Kinematic viscosity: 1-400 mm<sup>2</sup>/s (cSt)
- Operation temperature: 0 °C to 80 °C

VP type screw pumps are self-priming pumps with 4m geodesic suction head. Running dry and operation with closed valve is not permissible.

VP series screw pumps are delivered with tank lid, valve block and manometer shown in Figure 36.

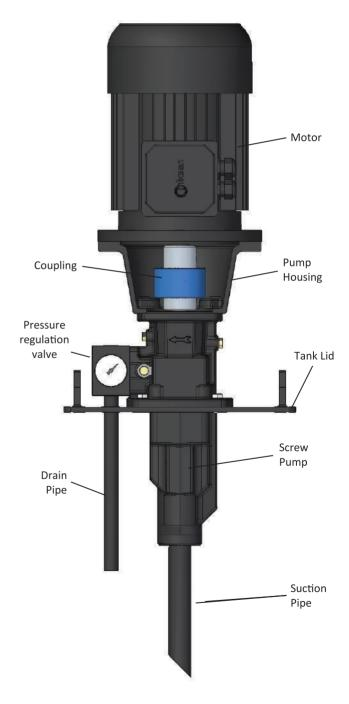
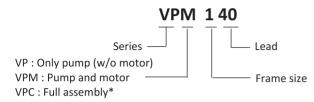


Figure 36. Configuration of VPC series screw pump



VP screw pumps are offered in various pumps within a single frame size, combination with various motors is possible. Identification of the pump is given in Figure 37.



<sup>\*</sup> Full assembly includes motor, screw pump, pressure regulation valve, pressure gauge, tank lid, suction and drain valve

Figure 37. Identification of VP series screw pumps

Performance curves of the VP series screw pumps at 2900RPM and viscosity of 1 cSt is given in Figure 38. Please contact us for higher volumetric deliveries.

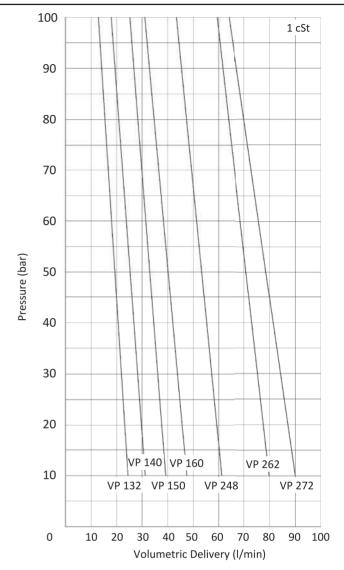


Figure 38. Performance curve of VP series screw pumps

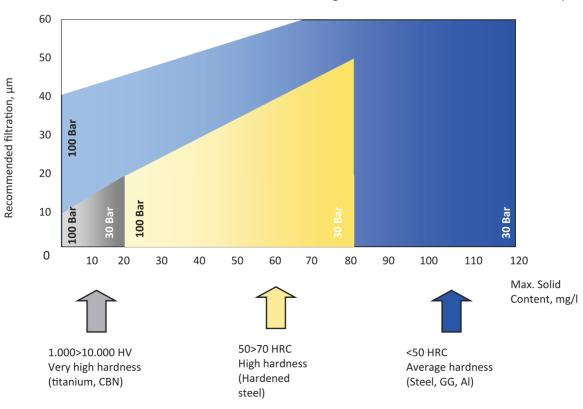
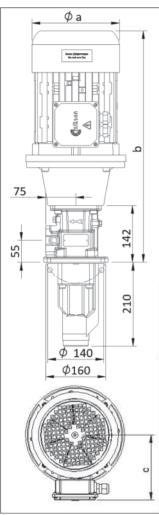
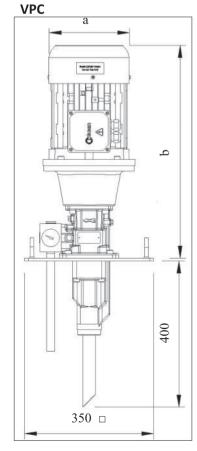


Figure 39. Recommended filtration quality of VP screw pumps







# **VP 132 SCREW PUMP**

#### **Applications:**

- High pressure pumps with low volumetric delivery,
- Cutting, turning milling, boring, grinding and similar applications of the machine tools,
- Especially used for deep hole boring operations due to the high pressure up to 100 bar,
- Pumping cutting/cooling fluids in circulation systems,

# Fluid Specifications:

- Coolants,
- Cutting oils,
- Grinding oils,
- Emulsions (minimum 5% oil),
- Thermal oils (contact for detailed information)
- Kinematic viscosity 1...400 mm<sup>2</sup>/s (contact for higher viscosities)

# Materials:

Spindles : High performance steel, hardened steel : Cast iron - DIN GG 26, specially heat treated Pump body

Discharge casing : Cast iron - DIN GG 26

Housing : Aluminium Mechanical seal : SiC-SiC-Viton : Viton O-ring : Steel Suction pipe

#### **VPM 132**

**VPC 132** 

- VP 132 Screw pump,
- Electrical Motor, coupling and pumphousing.
- VP 132 Screw pump,
- Electrical Motor, coupling and pump-
- Pressure regulation valve,
- Pressure gauge,
- Tank lid
- Suction and drain pipes.

Motor : 3-phase IE3 induction motor

2-pole, 2900 RPM;

4-pole, 1450 RPM (Optional) Protection degree, IP 55 Insulation class F

Mo	otor		Dimension	S	Cable Gland
2 Pole	4 Pole	e a b c		С	Cable Gland
k۱	W		mm		
1,1	0,55/0,75	157	485	105	M16x1,5
1,5	1,1	176	495	124	M20x1,5
2,2	1,5	176	520	124	M20x1,5
3	2,2/3	194	560	145	M20x1,5
4	4	194	560	145	M20x1,5
5,5	-	218	580	157	M20x1,5

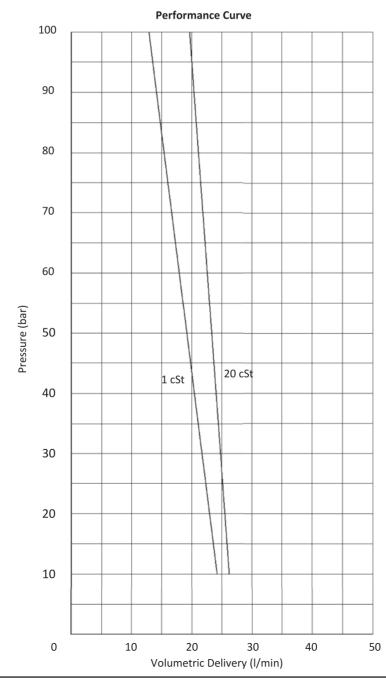
<sup>\*</sup> VPM and VPC series have the same hydraulic and electrical values.



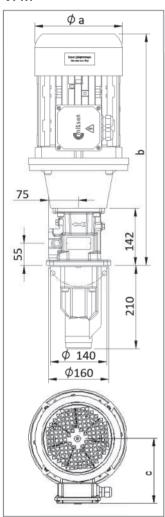
	50 Hz			2900 RPM		
Type Q <sub>TH</sub> =26,7 I/min Pressure		Flow Rate I/min		Mo k¹	Weight kg	
	bar	1 cSt	20 cSt	1 cSt	20 cSt	NS
	10	23,8	26,3	1,1	1,1	32
	20	22,2	25,4	1,5	1,5	36
	30	20,9	24,3	2,2	2,2	37.5
2	40	19,5	23,5	2,2	2,2	37.5
ı 132	50	18,2	22,6	3	3	43.5
VPM	60	17,1	21,8	3	3	43.5
>	70	15,9	21,2	4	4	46.5
	80	14,6	20,4	4	4	46.5
	90	13,8	20,1	5,5	5,5	53
	100	12,9	19,6	5 <i>,</i> 5	5,5	53



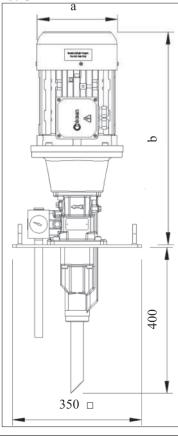
\*Performance curves of the VP 132 series screw pumps at 2900 rpm and viscosity of 1 cSt and 20 cSt. VP 132 can also be operated at 1450 RPM.







# VPC



#### **VP 140 SCREW PUMP**

# **Applications:**

- High pressure pumps with low volumetric delivery,
- Cutting, turning milling, boring, grinding and similar applications of the machine tools,
- Especially used for deep hole boring operations due to the high pressure up to 100 bar,
- Pumping cutting/cooling fluids in circulation systems,

#### **Fluid Specifications:**

- Coolants,
- Cutting oils,
- Grinding oils,
- Emulsions (minimum 5% oil),
- Thermal oils (contact for detailed information)
- Kinematic viscosity 1...400 mm<sup>2</sup>/s (contact for higher viscosities)

#### Materials:

Spindles : High performance steel, hardened steel
Pump body : Cast iron - DIN GG 26, specially heat treated

Discharge casing : Cast iron - DIN GG 26

Housing : Aluminium

Mechanical seal : SiC-SiC-Viton
O-ring : Viton
Suction pipe : Steel

#### **VPM 140**

VP 140 Screw pump,

\* Electrical Motor , coupling and pump-

housing.

# **VPC 140**

- \* VP 140 Screw pump,
- \* Electrical Motor , coupling and pumphousing.
- Pressure regulation valve,
- Pressure gauge,
- \* Tank lid
- Suction and drain pipes.

Motor : 3-phase IE3 induction motor

2-pole, 2900 RPM;

4-pole, 1450 RPM (Optional) Protection degree, IP 55 Insulation class F

Мс	otor		imension	S	Cabla Futur	
2-Pole	4-Plole	а	a b c		Cable Entry	
k'	kW		mm			
1,1	0,55	157	485	105	M16x1,5	
-	1,1	176	495	124	M20x1,5	
2,2	1,5	176	520	124	M20x1,5	
3	2,2/3	194	560	145	M20x1,5	
4	4	194	580	145	M20x1,5	
5,5	-	218	630	157	M20x1,5	
7,5	-	258	705	198	M25x1,5	

<sup>\*</sup> VPM and VPC series have the same hydraulic and electrical values.

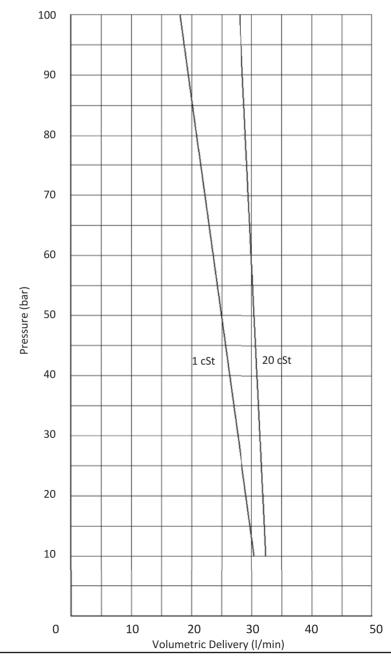


	50 Hz	2900 RPM						
<b>Type</b> Q <sub>TH</sub> =32,7 I/min	Max. Pressure	Flow Rate I/min		Mo k¹	Weight kg			
1/111111	bar	1 cSt	20 cSt	1 cSt	20 cSt	Νg		
	10	30,4	32,4	1,1	1,1	32,0		
	20	28,7	31,8	2,2	2,2	37,5		
	30	26,9	31,2	2,2	2,2	37,5		
으	40	25,8	30,6	3,0	3,0	43,5		
140	50	23,9	30,3	4,0	4,0	46,5		
VPM	60	22,9	30	4,0	4,0	46,5		
>	70	21,5	29,5	5,5	5.5	53,0		
	80	20,1	29	5,5	5.5	53,0		
	90	18,9	28,6	7,5	7.5	74,0		
	100	17,9	28,2	7,5	7.5	74,0		

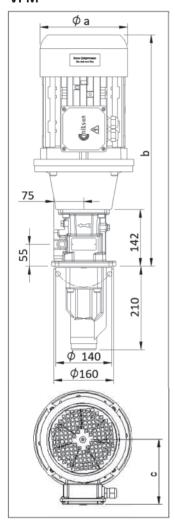


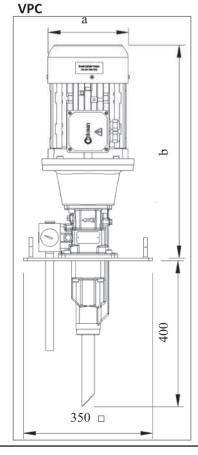
\*Performance curves of the VP 140 series screw pumps at 2900 rpm and viscosity of 1 cSt and 20 cSt. VP 140 can also be operated at 1450 RPM.

# **Performance Curve**









# **VP 150 SCREW PUMP**

# **Applications:**

- High pressure pumps with low volumetric delivery,
- Cutting, turning milling, boring, grinding and similar applications of the machine tools,
- Especially used for deep hole boring operations due to the high pressure up to 100 bar,
- Pumping cutting/cooling fluids in circulation systems,

#### **Fluid Specifications:**

- Coolants,
- Cutting oils,
- Grinding oils,
- Emulsions (minimum 5% oil),
- Thermal oils (contact for detailed information)
- Kinematic viscosity 1...400 mm<sup>2</sup>/s (contact for higher viscosities)

#### Materials:

Spindles : High performance steel, hardened steel
Pump body : Cast iron - DIN GG 26, specially heat treated

Discharge casing : Cast iron - DIN GG 26

Housing : Aluminium

Mechanical seal : SiC-SiC-Viton
O-ring : Viton
Suction pipe : Steel

#### **VPM 150**

\* VP 150 Screw pump,

\* Electrical Motor , coupling and pump-

housing.

# VP 150 Screw pump,

**VPC 150** 

- \* Electrical Motor , coupling and pump
  - housing.
- \* Pressure regulation valve,
- Pressure gauge,
- \* Tank lid
- Suction and drain pipes.

Motor : 3-phase IE3 induction motor

2-pole, 2900 RPM;

4-pole, 1450 RPM (Optional) Protection degree, IP 55 Insulation class F

Mo	otor		Dimension	S	Calala Fratro
2-Pole	4-Pole	a b c		С	Cable Entry
k'	W		mm		
1,5	1,1	176	495	124	M20x1,5
2,2	1,5	176	520	124	M20x1,5
3	2,2	194	560	145	M20x1,5
4	3	194	580	145	M20x1,5
5,5	4	218	630	157	M20x1,5
7,5	5,5	258	705	198	M25x1,5

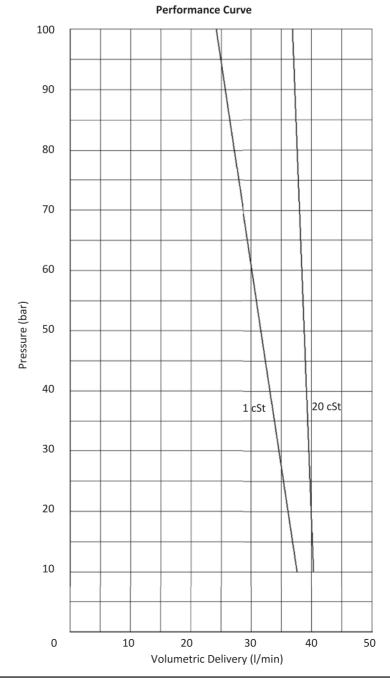
<sup>\*</sup> VPM and VPC series have the same hydraulic and electrical values.



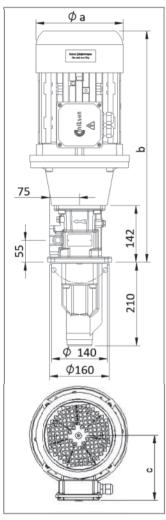
_	50 Hz	2900 RPM						
Type Q <sub>TH</sub> =41,3 I/min Pressure		Flow Rate I/min		Mo k¹	Weight kg			
	bar	1 cSt	20 cSt	1 cSt	20 cSt	NS		
	10	37,6	40,5	1,5	1,5	36,0		
	20	35,4	39,6	2,2	2,2	37,5		
	30	33,5	38,8	3	3	43,5		
0	40	31,8	38,3	4	4	46,5		
ı 150	50	30,2	38	4	4	46,5		
VPM	60	28,9	37,7	5,5	5,5	53,0		
>	70	27,8	37,5	5,5	5,5	53,0		
	80	26,2	37,2	7,5	7,5	74,0		
	90	25	37	7,5	7,5	74,0		
	100	23,9	36,7	7,5	7,5	74,0		



\*Performance curves of the VP 150 series screw pumps at 2900 rpm and viscosity of 1 cSt and 20 cSt. VP 150 can also be operated at 1450 RPM.







**VPC** 

# **VP 160 SCREW PUMP**

# **Applications:**

- High pressure pumps with low volumetric delivery,
- Cutting, turning milling, boring, grinding and similar applications of the machine tools,
- Especially used for deep hole boring operations due to the high pressure up to 100 bar,
- Pumping cutting/cooling fluids in circulation systems,

#### **Fluid Specifications:**

- Coolants,
- Cutting oils,
- Grinding oils,
- Emulsions (minimum 5% oil),
- Thermal oils (contact for detailed information)
- Kinematic viscosity 1...400 mm<sup>2</sup>/s (contact for higher viscosities)

#### **Materials:**

: High performance steel, hardened steel **Spindles** : Cast iron - DIN GG 26, specially heat treated Pump body

: Cast iron - DIN GG 26 Discharge casing

Housing : Aluminium : SiC-SiC-Viton Mechanical sea O-ring : Viton Suction pipe : Steel

#### **VPM 160**

VP 160 Screw pump,

Electrical Motor, coupling and pump-

housing.

# **VPC 160**

- VP 160 Screw pump,
- Electrical Motor, coupling and pump
  - housing. Pressure regulation valve,
- Pressure gauge,
- Tank lid
- Suction and drain pipes.

Motor

: 3-phase IE3 induction motor 2-pole, 2900 RPM;

4-pole, 1450 RPM (Optional) Protection degree, IP 55

Insulation class F

# **NOMINAL SIZE**

Мо	tor		Calala Fratini		
2-Pole	4-Pole	a b c			Cable Entry
k۱	N		mm		
1,5	1,1	176	495	124	M20x1,5
2,2	-	176	520	124	M20x1,5
3	2,2	194	560	145	M20x1,5
4	3	218	580	157	M20x1,5
5,5	4	258	630	198	M20x1,5
7,5	5,5	258	705	198	M25x1,5
11	-	258	705	198	M25x1,5

350 □

<sup>400</sup> 

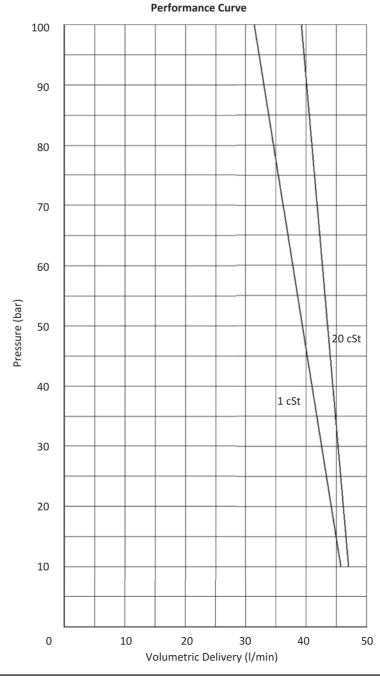
<sup>\*</sup> VPM and VPC series have the same hydraulic and electrical values.



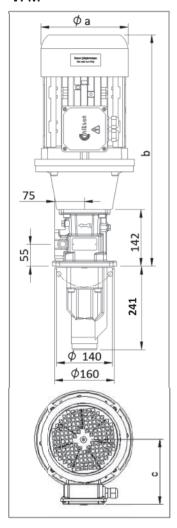
	50 Hz	2900 RPM						
Type Q <sub>TH</sub> =49,2 I/min Pressure		Flow Rate I/min		Mo k¹	Weight kg			
1/111111	bar	1 cSt	20 cSt	1 cSt	20 cSt	Ng		
	10	45,5	47,6	1,5	1,5	36,0		
	20	43,9	44,5	2,2	2,2	37,5		
	30	41,2	42,7	3	3	43,5		
0	40	39,6	41,6	4	4	46,5		
160	50	38,1	41	5,5	5,5	53,0		
VPM	60	36	40,5	5,5	5,5	53,0		
>	70	34,5	40,2	7,5	7,5	74,0		
	80	33,4	39,8	7,5	7,5	74,0		
	90	31,9	39,5	11	11	81,0		
	100	31,3	39,2	11	11	81,0		



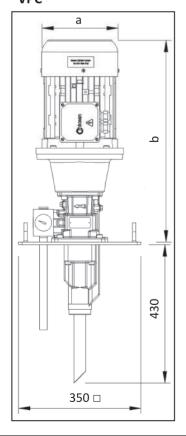
\*Performance curves of the VP 160 series screw pumps at 2900 rpm and viscosity of 1 cSt and 20 cSt. VP 160 can also be operated at 1450 RPM.







# **VPC**



# **VP 248 SCREW PUMP**

### **Applications:**

- High pressure pumps with low volumetric delivery,
- Cutting, turning milling, boring, grinding and similar applications of the machine tools,
- Especially used for deep hole boring operations due to the high pressure up to 100 bar,
- Pumping cutting/cooling fluids in circulation systems,

#### **Fluid Specifications:**

- Coolants,
- Cutting oils,
- Grinding oils,
- Emulsions (minimum 5% oil),
- Thermal oils (contact for detailed information)
- Kinematic viscosity 1...400 mm<sup>2</sup>/s (contact for higher viscosities)

#### **Materials:**

: High performance steel, hardened steel Spindles : Cast iron - DIN GG 26, specially heat treated Pump body

: Cast iron - DIN GG 26 Discharge casing

Housing : Aluminium : SiC-SiC-Viton Mechanical sea O-ring : Viton Suction pipe : Steel

#### **VPM 248**

# **VPC 248**

- VP 248 Screw pump,
- Electrical Motor, coupling and pump
  - housing.
- VP 248 Screw pump,
  - Electrical Motor, coupling and pumphousing.
- Pressure regulation valve,
- Pressure gauge,
- Tank lid
- Suction and drain pipes.

Motor : 3-phase IE3 induction motor

2-pole, 2900 RPM;

4-pole, 1450 RPM (Optional) Protection degree, IP 55 Insulation class F

Mo	otor	С	imension	S	Cabla Fatar
2-Pole	4-Pole	a b c			Cable Entry
k'	W		mm		
1,5	1,1	176	495	124	M20x1,5
2,2	-	176	520	124	M20x1,5
3	2,2	194	560	145	M20x1,5
4	3	218	580	157	M20x1,5
5,5	4	258	630	198	M20x1,5
7,5	5,5	258	705	198	M25x1,5
11	-	258	705	198	M25x1,5

<sup>\*</sup> VPM and VPC series have the same hydraulic and electrical values.

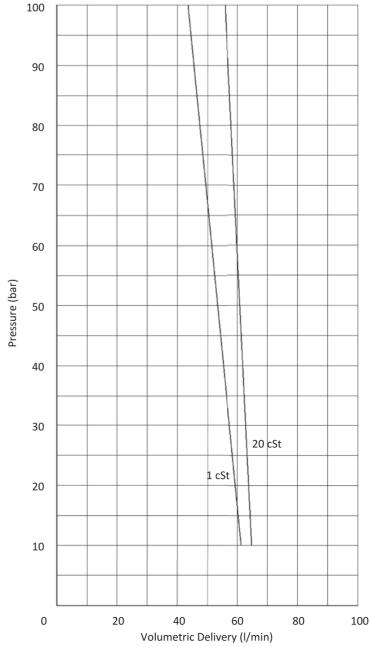


	50 Hz	2900 RPM						
<b>Type</b> Q <sub>TH</sub> =64,2 I/min	Max. Pressure	Flow Rate I/min			tor W	Weight kg		
	bar	1 cSt	20 cSt	1 cSt	20 cSt	'\g		
	10	61,5	63,3	2,2	2,2	40,5		
	20	58,5	62,1	3	3	46,5		
	30	56,5	60,8	4	4	49,5		
<u></u>	40	54,1	60,2	5,5	5,5	56,0		
VPM 248	50	52,5	59,8	7,5	7,5	77,0		
P	60	50,6	59,5	7,5	7,5	77,0		
>	70	48,7	59	11	11	84,0		
	80	47	58,6	11	11	84,0		
	90	44,7	58,5	11	11	84,0		
	100	43,3	58,3	15	15	98,0		

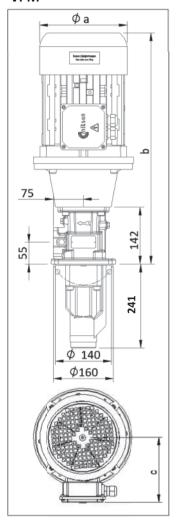


\*Performance curves of the VP 248 series screw pumps at 2900 rpm and viscosity of 1 cSt and 20 cSt. VP 248 can also be operated at 1450 RPM.

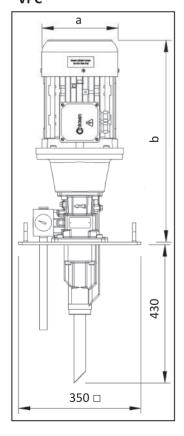
**Performance Curve** 







# **VPC**



# **VP 262 SCREW PUMP**

#### **Applications:**

- High pressure pumps with low volumetric delivery,
- Cutting, turning milling, boring, grinding and similar applications of the machine tools,
- Especially used for deep hole boring operations due to the high pressure up to 100 bar,
- Pumping cutting/cooling fluids in circulation systems,

#### **Fluid Specifications:**

- Coolants,
- Cutting oils,
- Grinding oils,
- Emulsions (minimum 5% oil),
- Thermal oils (contact for detailed information)
- Kinematic viscosity 1...400 mm<sup>2</sup>/s (contact for higher viscosities)

#### **Materials:**

: High performance steel, hardened steel **Spindles** : Cast iron - DIN GG 26, specially heat treated Pump body

: Cast iron - DIN GG 26 Discharge casing

Housing : Aluminium : SiC-SiC-Viton Mechanical sea O-ring : Viton Suction pipe : Steel

#### **VPM 262**

# **VPC 262**

- VP 262 Screw pump,
- Electrical Motor, coupling and pump-
- housing.
- VP 262 Screw pump,
- Electrical Motor, coupling and pumphousing.
- Pressure regulation valve,
- Pressure gauge,
- Tank lid
- Suction and drain pipes.

Motor : 3-phase IE3 induction motor

2-pole, 2900 RPM;

4-pole, 1450 RPM (Optional) Protection degree, IP 55 Insulation class F

Мо	tor		Dimension	S	Cabla Fatar
2-Pole	4-Pole	а	Cable Entry		
k\	W		mm		
1,5	1,1	176	495	124	M20x1,5
2,2	-	176	520	124	M20x1,5
3	2,2	194	560	145	M20x1,5
4	3	218	580	157	M20x1,5
5,5	4	258	630	198	M20x1,5
7,5	5,5	258	705	198	M25x1,5
11	-	258	705	198	M25x1,5

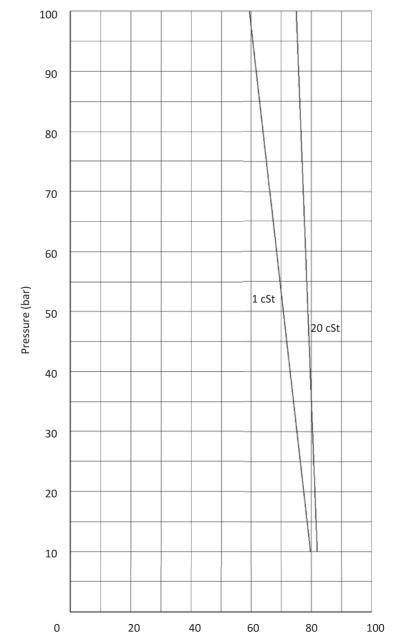
<sup>\*</sup> VPM and VPC series have the same hydraulic and electrical values.



	50 Hz	2900 RPM					
Type Q <sub>TH</sub> =83,1 I/min Pressu		Flow Rate I/min		Mo k'	Weight kg		
1/111111	bar	1 cSt	20 cSt	1 cSt	20 cSt	<b>'</b> \8	
	10	79,7	82,6	2,2	2,2	40,5	
	20	76,5	80,9	4	4	46,5	
	30	73,9	80,1	5,5	5,5	56,0	
23	40	71,1	79,4	7,5	7,5	77,0	
VPM 262	50	69	78,3	11	11	84,0	
PR	60	66,5	77,3	11	11	84,0	
>	70	64,6	76,9	11	11	84,0	
	80	62,5	76,1	15	15	98,0	
	90	60,4	75,5	15	15	98,0	
	100	59,2	74,9	18,5	18,5	105,0	



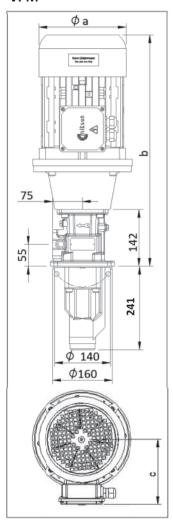
\*Performance curves of the VP 260 series screw pumps at 2900 rpm and viscosity of 1 cSt and 20 cSt. VP 260 can also be operated at 1450 RPM.



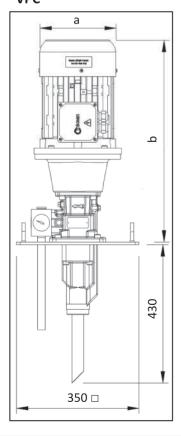
**Performance Curve** 

Volumetric Delivery (I/min)





# **VPC**



# **VP 272 SCREW PUMP**

#### **Applications:**

- High pressure pumps with low volumetric delivery,
- Cutting, turning milling, boring, grinding and similar applications of the machine tools,
- Especially used for deep hole boring operations due to the high pressure up to 100 bar,
- Pumping cutting/cooling fluids in circulation systems,

# **Fluid Specifications:**

- Coolants,
- Cutting oils,
- Grinding oils,
- Emulsions (minimum 5% oil),
- Thermal oils (contact for detailed information)
- Kinematic viscosity 1...400 mm<sup>2</sup>/s (contact for higher viscosities)

#### **Materials:**

: High performance steel, hardened steel **Spindles** : Cast iron - DIN GG 26, specially heat treated Pump body

: Cast iron - DIN GG 26 Discharge casing

Housing : Aluminium : SiC-SiC-Viton Mechanical sea O-ring : Viton Suction pipe : Steel

#### **VPM 272**

# **VPC 272**

- VP 272 Screw pump,
- Electrical Motor, coupling and pump-
- housing.
- VP 272 Screw pump,
  - Electrical Motor, coupling and pumphousing.
- Pressure regulation valve,
- Pressure gauge,
- Tank lid
- Suction and drain pipes.

Motor : 3-phase IE3 induction motor

2-pole, 2900 RPM;

4-pole, 1450 RPM (Optional) Protection degree, IP 55 Insulation class F

Motor			Cabla Forton			
2-Pole	4-Pole	а	b	С	Cable Entry	
k۱	W	mm				
1,5	1,1	176	495	124	M20x1,5	
2,2	-	176	520	124	M20x1,5	
3	2,2	194	560	145	M20x1,5	
4	3	218	580	157	M20x1,5	
5,5	4	258	630	198	M20x1,5	
7,5	5,5	258	705	198	M25x1,5	
11	-	258	705	198	M25x1,5	

<sup>\*</sup> VPM and VPC series have the same hydraulic and electrical values.

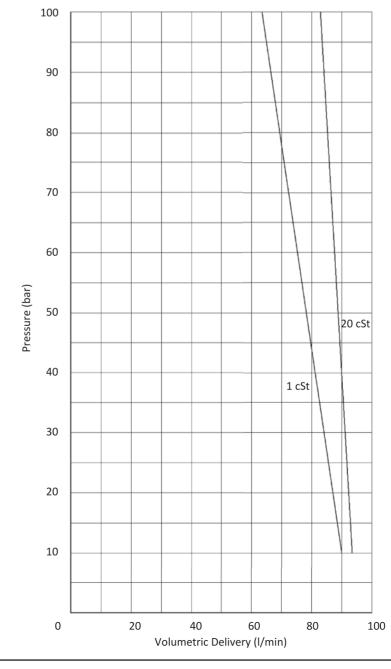


50 Hz		2900 RPM				
<b>Type</b> Q <sub>TH</sub> =96,3 I/min	Max. Pressure	Flow Rate I/min		Motor kW		Weight kg
1/111111	bar	1 cSt	20 cSt	1 cSt	20 cSt	'^g
	10	90	93,1	2,2	2,2	40,5
	20	86	90,2	4	4	46,5
	30	82,3	88,9	5,5	5,5	56,0
2	40	79	88	7,5	7,5	77,0
VPM 272	50	76,2	87	11	11	84,0
PA	60	73,5	86,1	11	11	84,0
>	70	71	85,3	15	15	98,0
	80	67,6	84,2	15	15	98,0
	90	65,4	83,5	18,5	18,5	105,0
	100	63,3	82,8	22	22	117,0



\*Performance curves of the VP 272 series screw pumps at 2900 rpm and viscosity of 1 cSt and 20 cSt. VP 272 can also be operated at 1450 RPM.

# **Performance Curve**





# **Unit Conversion Tables**

Volumetric Delivery (Q)	L / min	L/s	m³/s	m³/h	GPM (USA)	GPM (UK)
1 l / min	х	0.0167	1.6667e-5	0.06	0.264	0.22
1   / s	60	х	0.001	3.6	15.85	13.2
1 m <sup>3</sup> /s	60000	1000	х	3600	15850.32	13198.18
1 m <sup>3</sup> /h	16.667	0.278	2.78e-4	х	4.403	3.666
1 GPM (USA)	3.785	0.063	6.3e-5	0.227	х	0.833
1 GPM (UK)	4.546	0.0758	7.5768e-5	0.2728	1.201	х

Delivery Head (H <sub>m</sub> )	mwc	Bar	MPa	feet
1 mwc	х	0.09807	0.009807	3.2808
1 bar	10.2	х	0.1	33.4553
1 MPa	101.97	10	х	334.553
1 feet	0.3048	0.02989	0.002989	х

Power (P)	kW	НР
1 kW	Х	1.341
1 HP	0.746	Х

 $<sup>\</sup>ensuremath{^{*}}$  We reserve the right to change dimensions and terms without notice.